Flame Test

- an analytic procedure used in chemistry to detect the presence of certain elements, primarily metal ions.







The idea:

- introduce a sample into flame to heat
- sample atoms sublimate (get isolated)
- since they are hot, they emit light
- specific colors are observed...

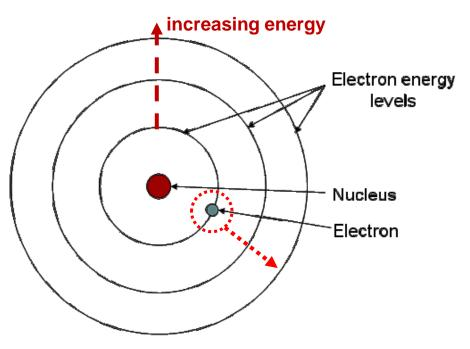


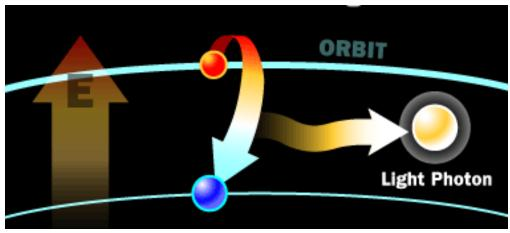


Electrons in Atoms

Electrons in atoms exist in one or more energy levels (orbitals) around the nucleus.

- When matter gains energy, for example by being heated, the additional energy pushes the electrons in atoms to higher energy orbitals.
- back to their initial orbitals; their "extra" energy is emitted in the form of a particle-like packet of electromagnetic radiation called a photon.





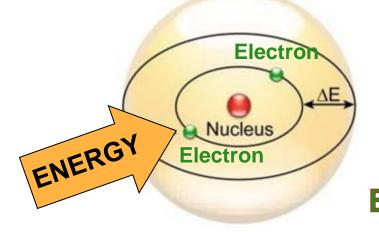
Emission of Light

results from oscillations of electrons ("jumps" back and forth between energy levels in atoms)

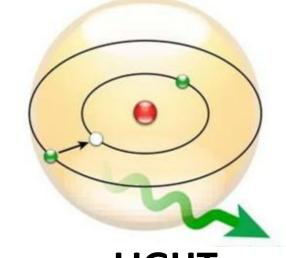
ground state ("cool")

excited state ("hot")

back to ground state





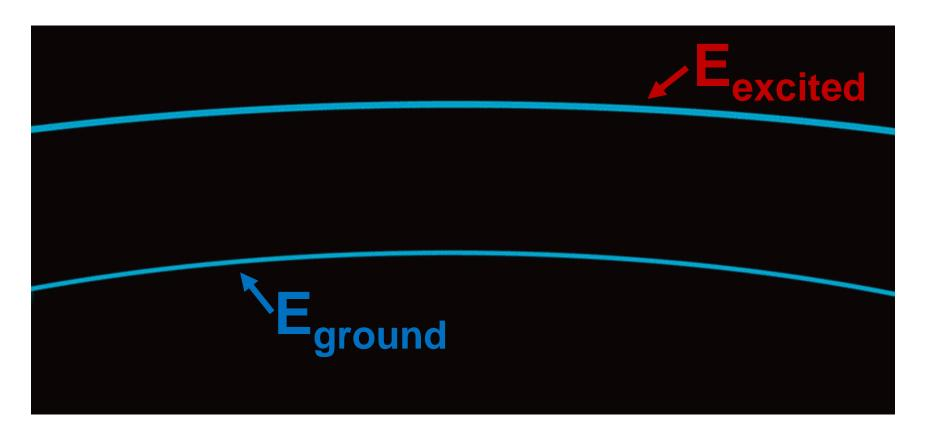


(ANY ENERGY: heat, kinetic/collision, chemical, electromagnetic)

LIGHT (ENERGY!)

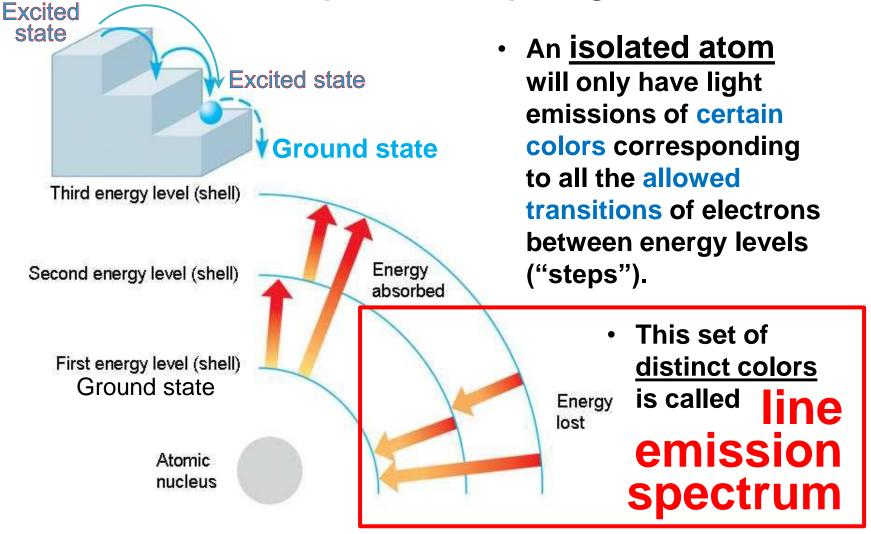
Color of Light

is <u>defined</u> by electron <u>transition</u>




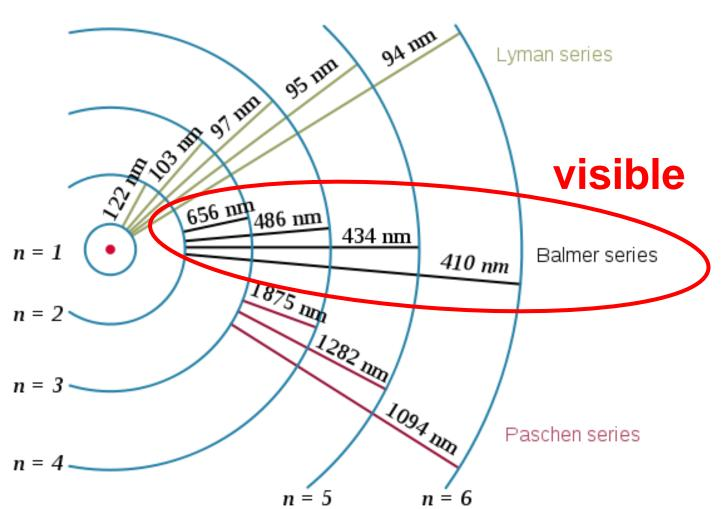
A ball bouncing down a flight of stairs provides an analogy for energy levels of electrons in atoms:

it can only rest on each step, not between steps; the lowest possible step is "ground".



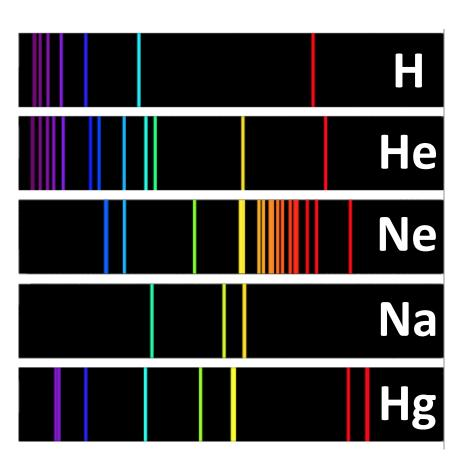
Hydrogen Atom





Atomic Spectrum

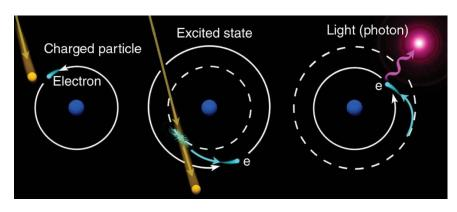
Each <u>particular chemical element</u> has a unique electron configuration and hence its own <u>unique</u> line <u>emission spectrum</u>, also called <u>atomic spectrum</u>.



- Spectroscopy can be used to identify the elements in matter of unknown composition.
- Similarly, the emission spectra of simple molecules can be used in chemical analysis of substances.
- Emission spectra are given by matter in a gaseous state: the atoms or molecules are so far apart that they behave like they are isolated.

Aurora (Northern Lights)

The <u>aurora</u> forms when charged particles emitted from the Sun (solar wind) get caught up in the Earth's magnetic field and collide with atoms and molecules in the top of the atmosphere.



Different colors of the aurora are produced by different atmospheric components:

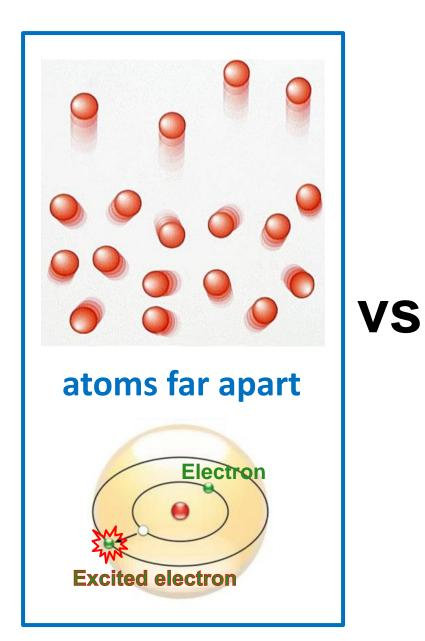
- Red oxygen atoms at ~200 miles high
- Blue ionized nitrogen molecules
- ➢ Green-Yellow oxygen atoms at ~60 miles high – most common!
- Pink/crimson/purple mix of the above






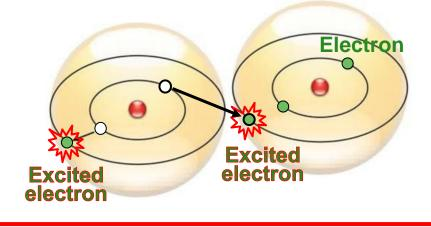
Gases

Solids/Liquids





atoms close to each other



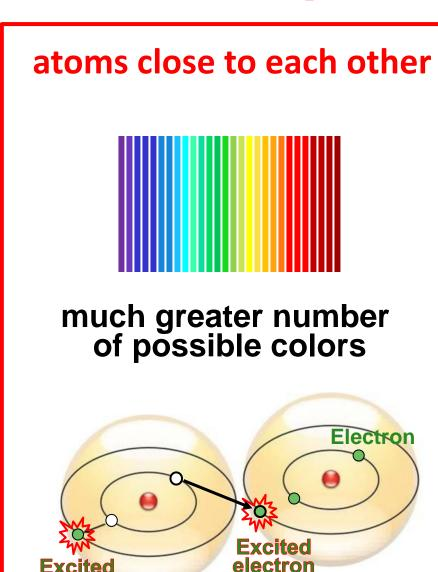
Gases

Solids/Liquids



Excited electron

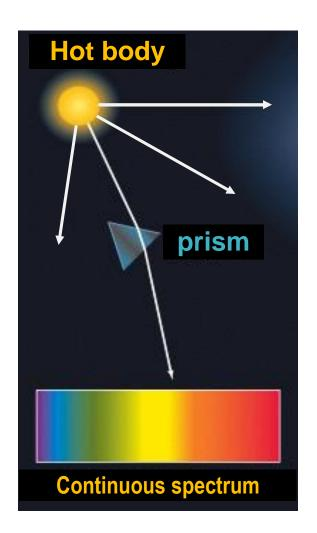
VS



Thermal Radiation

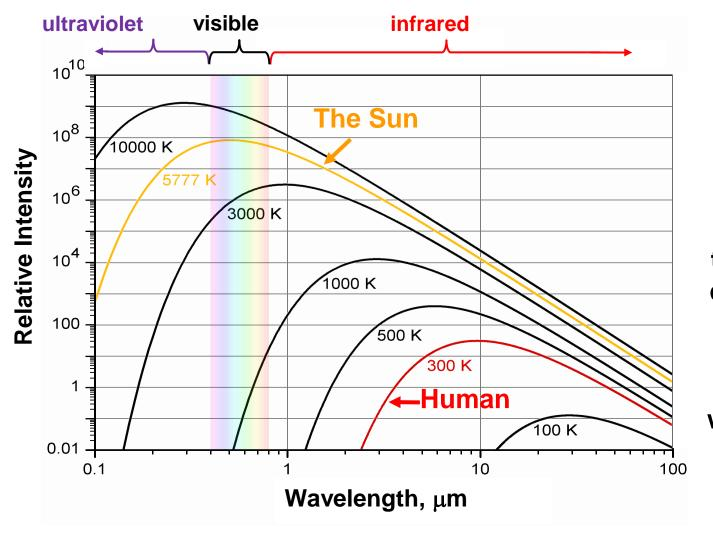
All normal matter emits electromagnetic radiation when it has a temperature above absolute zero.

- This radiation represents a conversion of a body's thermal (heat) energy into electromagnetic energy, and is therefore called thermal radiation.
- When the atoms are in a <u>condensed state</u> (solid or liquid matter), the "hot" electrons can make transitions not only within the energy levels of their own atom, but also <u>between the levels of neighboring atoms</u> (that can be of same or different kind).
- This results in a much larger number of possible transitions with corresponding frequencies of radiant energy, producing a continuous color spectrum.



Thermal Radiation Spectrum

The <u>exact thermal radiation spectrum</u> depends upon properties of the material and the temperature.



In general, as the temperature increases, the peak of the radiation curve moves to higher intensities and shorter wavelengths.

Everything Glows!

 The temperature at which all solids glow a dim red is about 800 K (over 500°C or 900°F).



 People are emitters of light in the infrared region (peak ~9.5μm).



A very hot object (10,000 K)
would emit a significant amount
of energy in the ultraviolet and
x-ray region of the spectrum.



