HW27 is Due on April 7.

## 1. Definition for sin, cos, and tan of an angle

In general, for a right-angle triangle, the sin  $\alpha$  and cos  $\alpha$  of the angle are defined as:

$$\sin(\alpha) = \frac{\text{opposite side}}{\text{hypothenuse}} = \frac{a}{c}, \quad \cos(\alpha) = \frac{\text{adjacent side}}{\text{hypothenuse}} = \frac{b}{c}$$

$$\tan (\alpha) = \frac{\sin (\alpha)}{\cos (\alpha)} = \frac{\text{opposite side/hypothenuse}}{\text{adjacent side/hypothenuse}} = \frac{a}{b}$$

#### 2. Radians - new measure of the angle's size

Until now, we have been measuring angles in degrees, which are defined by saying that a full turn corresponds to  $360^{\circ}$ . An alternative way to measure angles is by **radians**, which are defined in the following way: given an angle  $\Theta$ , it's measure in radians is <u>the ratio</u> of the arc (a) of circumference with angle  $\Theta$  by the radius (r) of the circumference.

**For example**, the angle  $360^{\circ}$  corresponds to a full circle. Since the perimeter of a circle is  $2 \pi$  R, dividing by R gives:  $360^{\circ} = 2\pi$  rad. In the same way, half a circle corresponds to an angle of  $180^{\circ} = \frac{1/2 \times 2\pi R}{R} = \pi$  radians. By similar arguments, we can translate all the angles that appeared in our previous table:

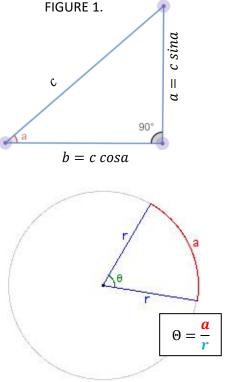


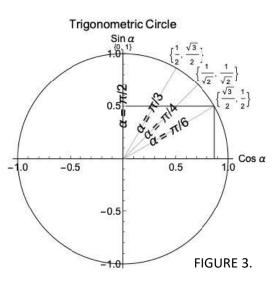
FIGURE 2.

Function	Notation	Definition	<b>0</b> <sup>0</sup>	<b>30</b> <sup>0</sup>	<b>45</b> <sup>0</sup>	<b>60</b> <sup>0</sup>	<b>90</b> <sup>0</sup>
		angle in rad	0	π/6	π/4	π/3	π/2
sine	sin( <mark>a</mark> )	opposite side	0	1	$\sqrt{2}$	$\sqrt{3}$	1
		hypothenuse		2	2	2	T
cosine	cos( <mark>α</mark> )	adjacent side	1	$\sqrt{3}$	$\frac{\sqrt{2}}{2}$	1	0
		hypothenuse		2		2	0
tan	tan( <mark>a</mark> )	opposite side	0	1	1	$\sqrt{3}$	
		adjacent side		$\sqrt{3}$			Ø

## 3. Trigonometric (unit) circle

A very useful tool in understanding the trigonometric functions is the trigonometric circle (see Figure 3). In order to find the sine and cosine of a positive angle  $\alpha$ , we just have to "walk" around the circle a distance  $\alpha$ , starting from the point (1; 0) in anticlockwise direction. Then, <u>the coordinates</u> of the point we arrive at are (cos  $\alpha$ ; sin  $\alpha$ ). For negative angles  $\alpha$ , we define the sine and cosine in the same way, but walking in the clockwise direction. Note, that you could have angles larger than  $360^{\circ}$ . For example,

the angle  $390^{0} = 360^{0} + 30^{0}$  that has the same coordinates on the unit circle as a  $30^{0}$  angle (you must circle counterclockwise 1 full revolution and 30 more degrees).



# Homework problems

*Instructions:* Please always write solutions on a *separate sheet of paper*. Solutions should include explanations. I want to see more than just an answer: I also want to see how you arrived at this answer, and some justification why this is indeed the answer. So **please include sufficient explanations**, which should be clearly written so that I can read them and follow your arguments.

#### All angles are measured in degrees or radians.

1. Draw a large trigonometric circle. Then, remembering that  $2\pi$  rad corresponds to a full circle, find the points corresponding to the following angles (write the corresponding letter on the correct point)

a)	π	d) $-\frac{5\pi}{4}$	g)	$\frac{25\pi}{3}$
b)	$\frac{3\pi}{2}$			$-\frac{19\pi}{6}$
c)	$\frac{3\pi}{4}$	f) $-3\pi$		0

2. Using a calculator, compare the results. Be careful with the settings (DEG or RAD) of your calculator. If the angle is measured in degrees, use DEG. If the angle is measured in radians, use RAD.

a. sin 45 <sup>0</sup>	and	$\sin\frac{\pi}{4}$	c. $\sin 90^{\circ}$ and	$l \sin \frac{\pi}{2}$
b. $\cos 120^{\circ}$	and	$\cos\frac{2\pi}{3}$	d. $\cos 0^{\circ}$ and	d cos 0

3. Now, use your trigonometric circle, Figure 3, and the values for sin/cos from table on page 1 to complete this table:

Angle in rad	sine	cosine
π		
3π/2		
3π/4		
-5π/2		
11π		
-3π		
25π/3		
-19π/6		

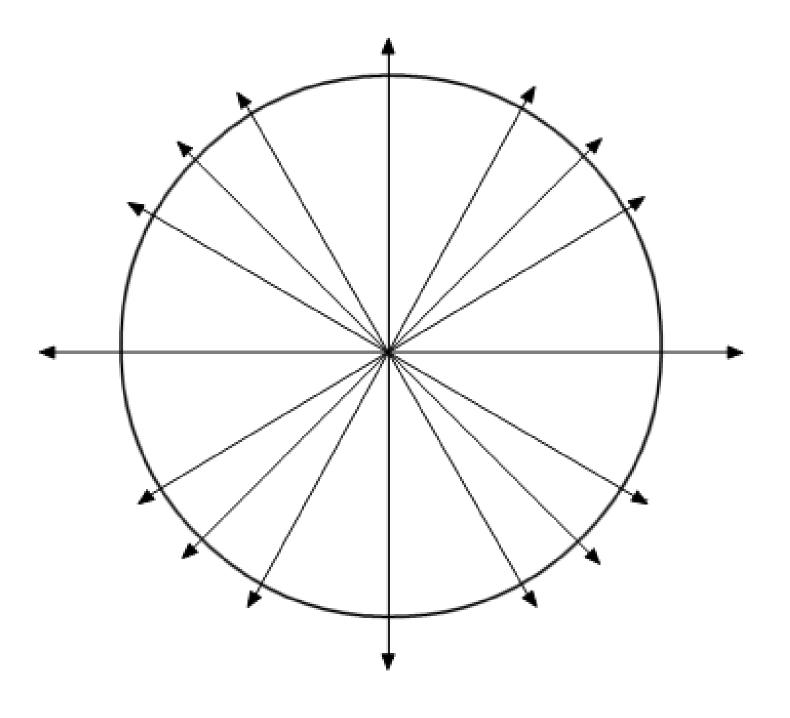
**4.** (\*) Using the trigonometric circle, check if the inequalities are valid for the angles *x* in the table.

angle x	$sinx \geq \frac{\sqrt{3}}{2}$	$\frac{1}{2} < \sin x < \frac{\sqrt{3}}{2}$	$-\frac{\sqrt{2}}{2} < \sin x < \frac{1}{2}$	$sin x \leq -\frac{\sqrt{2}}{2}$
π/7			V	
2π/7				
-3π/5				
5π/8				
25π/9				

5. Using the trigonometric circle, show that  $\cos x = \sin (x + \pi/2)$  for any angle x.

6. Find all real numbers x such that  $(\sin x)^2 = \frac{3}{4}$  in the interval 0 to  $2\pi$ . Are there more angles like that outside this interval?

You may find this unit circle helpful for problem 1, or you may draw your own.



This circle may help you with problem 3 and 4. The values in brackets are the (x,y) coordinates of the point where your angle ends. They will represent the values of the  $(\cos\alpha, \sin\alpha)$ . You could fill in this circle on your own by using the values from the table on page 1 or the unit circle from **desmos** which we used in class (look in the Class notes folder).

